Us cantech letter a

Wireless

Software

Lists and Data Cleantech Life Sciences

Home

About

Archive

IT

Hardware

Currently Trending

Opinion

Science

Why you should be buying biotech stocks right now

FEBRUARY 10, 2016 BY EDEN RAHIMO COMMENTS

The Nasdaq Biotechnology Equal Weight Index.

Interviews



January witnessed a rare and dreadful month where biotech indices fell over -20%, and most biotech stocks fell much more. In fact, January was the seventh monthly decline exceeding -20% in

Having the wounds to prove I have managed this wild stallion of a sector environment. nevertheless, my long term Healthcare (+26% 9-year CRR) and RBC Growth Fund 5-year 5-star performance (1998-

2003) was earned by managing these volatile assets through four such epic monthly declines (Aug 98, Mar 00, Nov 00 and Mar 01). It was not fun, but it always represented opportunity.

Nev Dec 2016 Feb Click on the chart to view the underlying

We have now seen the negative side of volatility in spades. But volatility works in both directions. Over the same 27 year period, there have been 15 months that appreciated over 20%, a ratio of 2:1.

As difficult as it is to weather such storms, in all prior six such monthly declines, the sector was flat or positive one quarter later.

3-MONTH RETURNS AFTER Largest Monthly Declines			
DECLINE	RETURN		
-20.2%	12.1%		
-20.3%	-0.1%		
-24.3%	56.6%		
-28.7%	28.8%		
-20.9%	2.0%		
-20.6%	30.1%		
-24.1%	?		
	DECLINE -20.2% -20.3% -24.3% -28.7% -20.9% -20.6%		

Source: Bloomberg Data, Next Edge Capital



Cantech Investment Conference

The future of digital voice technologies is her

BlackBerry

>cantech newswire

Optiv Further Strengthens Commitment to Helping Organizations - Commitment to Lyber Security Problems 2016 GSMA Mobile World Congress Surbasses Record 100.000 Visitors Agreement to Use Avasol s Chincal Variation Management Software to Accelerate Uata Sight Machine Selected by Martinrea Transformation of Manufacturing Perk.com.lnc. Announces Partnership with Cellucit to Power Rewards across its Manipal Hospitals is the First in India to Adopt Masimo Patient Safetynet GSMA Announces Winners of the 2016 CUP and Visa Sign MOU to Collaborate on Payments Security, Innovation and Englicial Submit news here More news... SEARCH THE SITE Search this website...

FREE E-NEWSLETTER

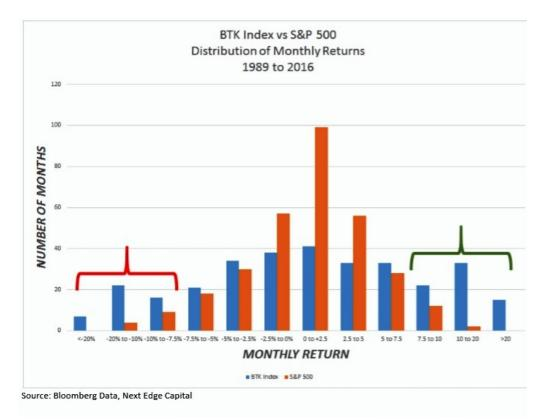
Search

Cantech Letter's free e-newsletter. Enter your email in the box below and never miss a hot tech stock again. We don't spam and you can unsubscribe anytime.

E-mail Address *

ANYTHING BUT NORMAL

As can be seen from the distribution of monthly returns for Biotech vs the S&P, Biotech is characterized by 'Fat Tails' in abundance vs the normal distribution for the S&P. Such dispersion of returns is the footprint of Biotech that must overcome binary events and high barriers-to-entry on the path to enormous profit growth. In fact, 7% of months experience a + or -20% return vs 0 for the S&P, while an eye-opening 24% of months experience a + or -10% return vs 2% for the S&P.

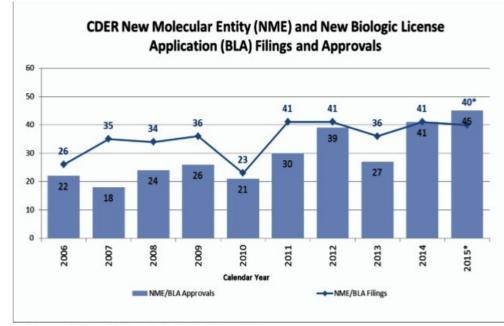


GROWTH IN A SLOW-GROWTH ECONOMY

The investing world flounders in search of growth that is not economically sensitive, fleeing to the ever crowded high-ground in mega-cap Technology titans. In the meantime, Biotech continues to innovate and advance breakthroughs at an accelerating rate.

During the five year period 2006-to-2010, an average of 22 New Molecular Entities (NME) were approved each year. As the decade turned, and the biotech bull began, that average rose to 32 approvals per year over 2011 to 2013.

In the past two years, it has again accelerated to a record 45 during 2015. Given what we know about the pipeline of innovative products in late stage development, that rate of product approvals is likely to continue.



Source: US Food & Drug Administration (FDA)

CALLING ALL CONTRARIANS

While investors seldom have the emotional resolve to step-up and Buy when an asset class is declining with impunity, that is when Technical indicators can shine a light on appropriate points to attempt. In particular, a) Oversold Indicators b) Sentiment Indicators c) Valuation indicators d) Long term trend (Secular Bull or Secular Bear?)

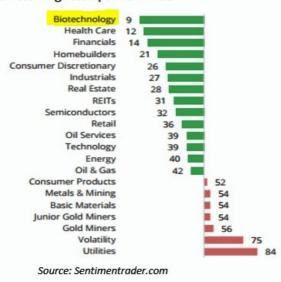
The percent of 150 Nasdaq Biotech index component stocks above their 200-day moving averages has decline to the lowest reading at 13% in 7 years since the bear market depression low in March 2009 when a reading of 8% was registered.

Furthermore, sentiment toward the sector has declined to the most bearish of all asset classes, making positive surprises that much more impactful. With readings so rare it confirms the proverbial elastic band is indeed stretched.

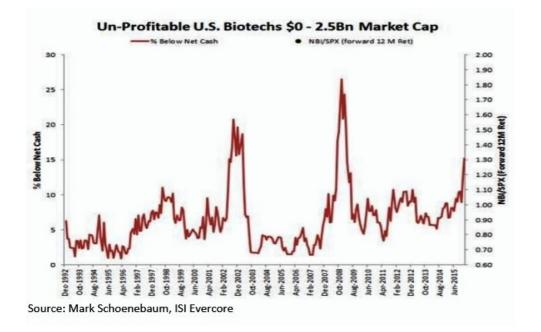


Sectors Ranked By Lowest-Highest Optimism

Sectors Ranked By Lowest - Highest Optimism Index



Finally, the percent of Nasdaq biotech index stocks trading for 'Zero Pipeline' or negative enterprise value is approaching 20% – the 3rd highest reading in 25 years. That was eclipsed only by the 22% and 27% readings registered at the depths of the multiyear bear markets that troughed in 2002 and 2009. Collectively, these oversold indicators point to a healthy Risk / Reward set up in a sector that is in a long term secular bull market.



Disclaimer: Cantech Letter is an online magazine focusing on Canadian listed technology stocks on the TSX & TSX-V Exchanges (the "Service"). Cantech Letter is a publication of Cantech Media.

Cantech Media does not represent, warranty, or endorse the accuracy, reliability, completeness or timeliness of any of the information, content, views, opinions, or advertisements contained within or distributed by the Service.

THE SERVICE DOES NOT CONSTITUTE INVESTMENT ADVICE OR ADVOCATE THE PURCHASE OR SALE OF ANY OF THE SECURITIES MENTIONED AS PART OF THE SERVICE.

None of the information contained in the Service constitutes an offer to sell or a solicitation to buy any security of any kind of any issuer.

By using the Service you acknowledge that Cantech Media will not be liable for any direct, indirect, incidental, punitive, or consequential damages of any kind whatsoever which may result from the use of the

Related Cantech Letter Posts

Bioniche Life Sciences rallies around milestone payments



Prometic Life Sciences continues its meteoric rise

Prometic Life Sciences offers compelling risk/reward scenario, says Paradigm



Follow @cantechletter for all the latest on Canadian Technology

Get the latest opinions from Canadian Tech Experts With Our Weekly Newsletter

Enter e-mail address Subscribe



About Eden Rahim

Eden's approach represents a progression in Investment solutions, applying options to source Income and returns through strategies not easily accessible to investors, while protecting their capital with hedges designed over his career.

Eden's experience includes two decades of Portfolio and Hedge Fund Money Management, Options Strategist, Derivatives & Biotech Analyst and Portfolio Manager. He has managed and traded an options book spanning 250+ securities globally and 4 commodities, with open interest of 500,000 contracts in addition to 14 Covered Call ETFs (over \$0.5 Billion AUM) in Canada, US & Australia employing his dynamic options writing discipline at Horizons Exchange Traded Funds.

Eden possesses a Top Quartile 5-year, 5-Star growth fund Portfolio Manager track record on over \$1 billion in assets across 4 mandates at RBC Global Asset Management. In addition, Eden has delivered a +26% compounded annual return across a Biotechnology mandate between 1995-2003. He also has extensive institutional hedging experience through major crises, and the structuring of Notes to create specific payoff profiles.

0 Can Comments	tech Letter		Login -
Recommend	Share		Sort by Best -
Start the o	discussion		
	Be the firs	t to comment.	
Subscribe D A	dd Disqus to your site 🛛 🗌	Privacy	DISQUS
Copyright © 2016 Cantech	Disclaimer	Search by Keyword or Ticker Syml	ool
Communications Privacy Policy	Search this website	Search	

Most Popular Articles

Return to top of page

Site designed by Petersen Media Grou